





# Central Highlands Council 2009 election report

# Table of contents

- Local Government Elections in Tasmania
- Report on the 2009 Central Highlands Council Election
- List of Councillors following the 2009 elections
- Councillor results
- Mayor and Deputy Mayor results

## Local Government Elections in Tasmania

Every two years elections are held in all 29 municipal areas for the positions of mayor and deputy mayor and half the councillor positions. Where required, by-elections are held concurrently for vacancies that have occurred since the last elections. In 2009, 27 elections were held in September/October, with the Break O'Day and Glamorgan-Spring Bay elections being postponed while an investigation into a proposed voluntary merger between them took place. These elections were then held in November/December.

The Tasmanian Electoral Commission (TEC) supervises the conduct of elections in accordance with the *Local Government Act* 1993. Elections by postal ballot have been held in 1994, 1996, 1999 (deferred from 1998), 2000, 2002, 2005 (deferred from 2004), 2007 and 2009 with the next elections due in October 2011.

Since 2000, mayors and deputy mayors have been elected directly by the electors in all municipal areas. Previously, in most councils, mayors and deputy mayors were elected by the councillors at the first meeting of a new council.

Candidate information booklets and complete election results for the state are available from the TEC and are posted on the TEC website www.tec.tas.gov.au.

#### 2009 Election timetable

Notice of election published	Saturday 12 September				
Electoral rolls closed	6 pm Thursday 17 September				
Nomination period	14 September–12 noon on 28 September				
Nominations closed	12 noon Monday 28 September				
Nominations announced &					
draw for ballot paper positions	12 noon Tuesday 29 September				
Ballot material delivered to electors	13–16 October				
Polling period	13–27 October				
Close of poll	10 am Tuesday 27 October				

#### Casual vacancies

Casual vacancies are filled by recount where possible, unless the vacancy occurs within 6 months of a forthcoming election. Only unelected candidates from the relevant election may contest a recount. A candidate elected at a recount serves until the next council election. If a recount is not possible, a by-election is held—with the candidate elected to serve for the remainder of the term of office of the original councillor.

#### Elector polls

A council may hold an elector poll on any issue it determines. It may also be required to hold an elector poll following petitions from electors in accordance with Part 6 of the Act. A council is not bound by the result of an elector poll.

#### Electoral system

Voting in Tasmanian local government elections is not compulsory.

Elections for councillor positions are conducted using a system modelled on the Hare-Clark method of proportional representation used in Tasmanian House of Assembly elections.

Mayoral and deputy mayoral elections use a preferential system similar to that used for Tasmanian Legislative Council and federal House of Representatives elections.

Bruce Taylor Electoral Commissioner February 2010

# **Report on the 2009 Central Highlands Council Election**

Elections were held for the positions of Mayor and Deputy Mayor for 2 year terms, and 5 Councillors for 4 year terms.

2467 Central Highlands electors were enrolled for the 2009 elections, comprising 1733 (70.25%) from the State House of Assembly roll and 734 (29.75%) from the General Manager's roll.

69.64% of Central Highlands electors returned their ballot papers in comparison with 55.54% statewide.

#### Candidates at the 2009 elections

Mayor			Councillors		
★ FLINT, Deirdre*	Hollow Tree	☆	BAILEY, Tony	Hamilton	
TRIFFITT, Loueen (Lou)	Hamilton	*	BOWDEN, Richard*	Bothwell	
		☆	BURKE, Lyn*	Hamilton	
			DEAN, Rose	Ellendale	
Deputy Mayor			EDGELL, Henry Richard*	Bothwell	
BURKE, Lvn	BURKE, Lyn Hamilton		Hamilton	ENGWICHT, Bob	Ellendale
★ DOWNIE, Andrew	Gretna	*	JACKA, Joe	Ellendale	
	Creatin	*	McMICHAEL, Ian	Ouse	
$\star$ denotes elected cand	idate		ORR, Ken	Bradys Lake	
* denotes seeking re-election			POULTON, Debra	Ellendale	
			SMITHURST, Terry	Ellendale	

## **Central Highlands Councillors following the 2009 elections**

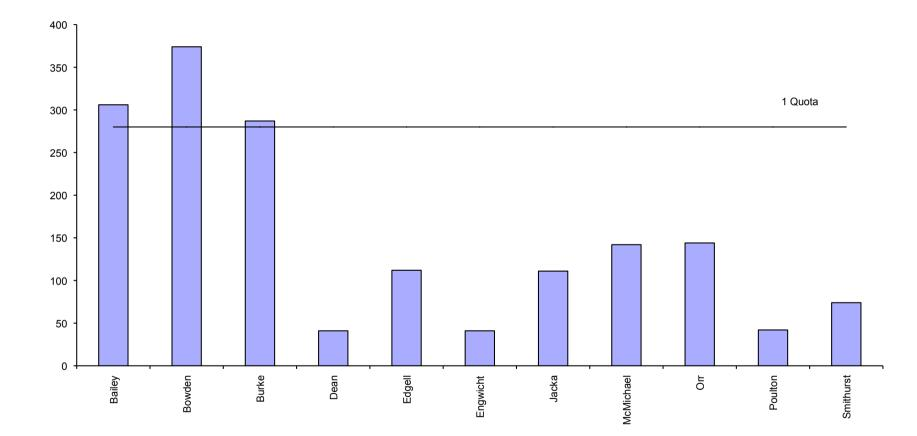
Mayor	9 Councillors					
term ends 2011	term ends 2013	term ends 2011				
FLINT, Deirdre	BOWDEN, Richard	FLINT, Deirdre				
Deputy Mayor	BAILEY, Tony	DOWNIE, Andrew				
term ends 2011	BURKE, Lyn	HERBERT, Geoff				
DOWNIE, Andrew	JACKA, Joe	TRIFFITT, Loueen (Lou)				
	McMICHAEL Ian					

# **Central Highlands Council - Councillor election**

Polling closed at 10am 27 October 2009	Electors enrolled: 2467	Declarations rejected: 11	Ballot paper adjustment: 5	Formal Votes: 1674
Number to be elected: 5	Declarations returned: 1718	Declarations admitted: 1707	Total ballot papers: 1702	Informal ballot papers: 28
Returning Officer: Mr Greg Richardson	Response: 69.64%	Rejection rate: 0.64%		Informality rate: 1.65%

Quota = 280

Count	Bailey	Bowden	Burke	Dean	Edgell	Engwicht	Jacka	McMichael	Orr	Poulton	Smithurst	Votes Exhausted	Loss (Gain) by Fraction	Total Votes	Remarks
1	306.00	374.00	287.00	41.00	112.00	41.00	111.00	142.00	144.00	42.00	74.00			1 674.00	Bowden elected 1, Bailey elected 2, Burke elected 3
2		- 94.00		2.51	62.83	2.01	5.78	6.28	7.28	3.51	3.77		0.03		Bowden's surplus distributed
	306.00	280.00	287.00	43.51	174.83	43.01	116.78	148.28	151.28	45.51	77.77		0.03	1 674.00	
3	- 26.00			1.10	7.64	1.44	2.03	5.35	3.73	2.12	2.54		0.05		Bailey's surplus distributed
	280.00	280.00	287.00	44.61	182.47	44.45	118.81	153.63	155.01	47.63	80.31		0.08	1 674.00	
4			- 7.00	0.78	1.43	0.29	0.92	0.87	1.07	0.73	0.87		0.04		Burke's surplus distributed
	280.00	280.00	280.00	45.39	183.90	44.74	119.73	154.50	156.08	48.36	81.18		0.12	1 674.00	
5 to 8				8.70	2.70	- 44.74	8.18	5.27	2.16	5.07	12.58		0.08		Engwicht excluded
	280.00	280.00	280.00	54.09	186.60	0.00	127.91	159.77	158.24	53.43	93.76		0.20	1 674.00	
9 to 12				14.60	4.28		16.07	6.09	1.54	- 53.43	10.76	0.02	0.07		Poulton excluded
	280.00	280.00	280.00	68.69	190.88	. –	143.98	165.86	159.78	0.00	104.52	0.02	0.27	1 674.00	
13 to 16				- 68.69	3.40		26.08	11.82	6.00		20.81	0.54	0.04		Dean excluded
	280.00	280.00	280.00	0.00	194.28		170.06	177.68	165.78	-	125.33	0.56	0.31	1 674.00	
17 to 20					20.09		54.02	21.49	25.69		- 125.33	4.02	0.02		Smithurst excluded
	280.00	280.00	280.00	-	214.37	· -	224.08	199.17	191.47	-	0.00	4.58	0.33	1 674.00	
21					38.00		64.00	66.00	- 176.00			8.00			Orr part excluded
	280.00	280.00	280.00	-	252.37	· •	288.08	265.17	15.47	-		12.58	0.33	1 674.00	Jacka elected 4
22 to 24					7.28			7.08	- 15.47			1.16	- 0.05		Orr excluded
	280.00	280.00	280.00	-	259.65	· •	288.08	272.25	0.00	-		13.74	0.28	1 674.00	
25					2.27		- 8.08	4.41				1.38	0.02		Jacka's surplus distributed
	280.00	280.00	280.00	-	261.92		280.00	276.66				15.12	0.30	1 674.00	•

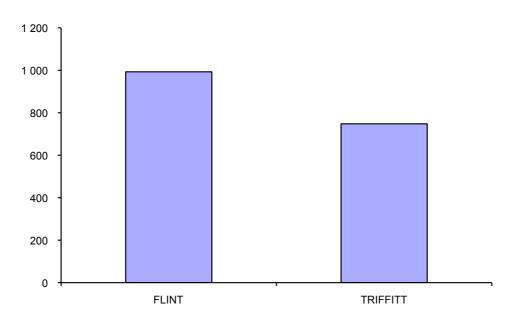


## 2009 Central Highlands Councillor election - first preferences

#### **Central Highlands Council**

Polling closed at 10am 27 October 2009 Returning Officer: Mr Greg Richardson

Mayor		Declarations adm	nitted: 1707	Formal Votes: 1741			
		Ballot paper adju	stment: 5	Informal ballot papers: 21			
		Total ballot paper	rs: 1702		Informality rate: 1.23%		
		Candie	dates				
		FLINT	TRIFFITT	Total Votes	Absolute Majority	Remarks	
Count 1	First Preferences	993	748	1 741	871	FLINT elected	



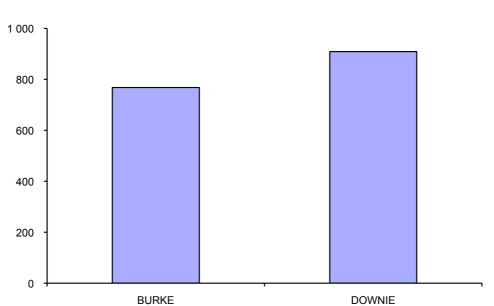
2009 Central Highlands Mayor election - first preferences

## **Central Highlands Council**

Polling closed at 10am 27 October 2009 Returning Officer: Mr Greg Richardson

Deputy Mayor	Declarations admitted: 1707	Formal Votes: 1677		
	Ballot paper adjustment: 5		Informal ballot papers: 25	
	Total ballot papers: 1702		Informality rate: 1.47%	
	Candidates			
		Total	Abaaluta	

		BURKE	DOWNIE	Total Votes	Absolute Majority	Remarks
Count 1	First Preferences	768	909	1 677	839	DOWNIE elected



#### 2009 Central Highlands Deputy Mayor election - first preferences